

Contents list available at IJRED website

# Int. Journal of Renewable Energy Development (IJRED)

Journal homepage: http://ejournal.undip.ac.id/index.php/ijred



# Optimization of Concentration and EM4 Augmentation for Improving Bio-Gas Productivity from *Jatropha curcas* Linn Capsule Husk

Praptiningsih Gamawati Adinurani<sup>a</sup>, Roy Hendroko Setyobudi.<sup>b,\*</sup>, Satriyo K. Wahono<sup>c</sup>, Andi Sasmito<sup>d</sup>, Leopold O. Nelwan<sup>e</sup>, Anggi Nindita<sup>f</sup>, and Tony Liwang<sup>g</sup>

<sup>a</sup>Faculty of Agrotechnology University of Merdeka, Jl. Serayu, PO. Box 12, Madiun INDONESIA 63131

<sup>b</sup>Graduate Student – Renewable Energy University of Darma Persada, Jl. Raden Inten II, Jakarta INDONESIA 13450

<sup>c</sup>Technical Implementation Unit for Development of Chemical Engineering Processes – Indonesian Institute of Sciences, INDONESIA 55861

<sup>d</sup>PT Bumimas Ekapersada, Pasiranji, Cikarang Pusat, Bekasi – INDONESIA 17812

<sup>e</sup>Faculty of Agricultural Technology and Engineering, Bogor Agricultural University, Darmaga Campus Bogor, INDONESIA 16680

<sup>f</sup>Departement of Agronomy and Horticulture, Bogor Agricultural University, Darmaga Campus Bogor, INDONESIA 16680

<sup>g</sup>PT Sinarmas Agroresources and Technology Tbk., Sinarmas Land Plaza, Tower II, Jl. MH Thamrin No. 51, Jakarta INDONESIA 10350

**ABSTRACT**: Most literature suggests that two-phase digestion is more efficient than single-phase. The series of two-phase digestion studies have been conducted from 2011 to 2013 at the research farm of PT Bumimas Ekapersada, West Java, Indonesia. This paper reports on a research on optimation of concentration and augmentation of EM-4 (effective microorganism-4), a local commercial decomposer, as efforts to stabilize a biogas technology which made from husk capsules of *Jatropha curcas* Linn (DH-JcL). The studies of increasing organic loading rate (OLR) for the two-phase digestion was conducted to improve efficiency. The concentration variable studied was 1: 8 (1 part DH-JCL and 8 parts water), compared to 1: 12 as a control. The augmentation treatment is the addition of EM-4 by 5% (v/v). It was also examined the augmentation of F2-EM4 (150 times duplication of EM-4) due to cost consideration. The studies were conducted in the laboratory which using a liter and two liters of glass digester and glass wool as immobilized growth. The results of this study support the previous studies: the optimum concentration was 1: 8, EM-4 was able to increase biogas production in two-phase digestion, yet biogas production decrease at single-phase. F2-EM4's ability to support production of biogas were equivalent to that of EM-4.

Keywords: biogas, concentration, EM-4, Jatropha curcas Linn capsule husk, two-phase anaerobic digestion

Article History: Received September 24, 2013; Received in revised form December 12, 2013; Accepted January 19, 2014; Available online

**How to Cite This Article:** Adinurani, P.G., Setyobudi, R.H., Wahono, S.K., Sasmito, A., Nelwan, L.O., Nindita, A., & Liwang, T. (2014) Optimization of Concentration and EM4 Augmentation for Improving Bio-Gas Productivity from *Jatropha curcas* Linn Capsule Husk. *Int. Journal of Renewable Energy Development*, 3(1), 73-78. <a href="http://dx.doi.org/10.14710/jired.3.1.73-78">http://dx.doi.org/10.14710/jired.3.1.73-78</a>

#### 1. Introduction

Biogas is categorized as renewable energy and modern cooking oil (World Bank 2011). Fang (2010) stated that biogas production is the biomass conversion to efficient energy. Development of biogas technology is considered prospectful for Indonesia due to the

country's richness in biomass. Utilization of biogas raw material and gaseous biofuels is relatively broad (Soerawidjaja 2011), minimizing global warming, and not competing with food crops (Warnika 2010). With relatively simple technology, household-scale biogas equipments are able to be made in Indonesia. The tropical climate in Indonesia is able to support inexpensive conversion process (Praptiningsih *et al.* 

<sup>\*</sup> Corresponding author: Tel:+62-8159555028 E-mail: roy\_hendroko@hotmail.com.

Page | **74** 

2011), minimize groundwater pollution (Benzah *et al.* 2010), and produce nutrient-rich organic fertilizer (Praptiningsih *et al.* 2013 a) as an improvement to soil fertility.

Biogas was produced in anaerobic vessel which called a biogas plant and also commonly known as a bio-digester, bioreactor or anaerobic reactor/digester. (Sonni 2007). In the bio-digester, multi-step biological reactions was occurred (Gerardi 2007) which divided three stages namely acid fermentation, acetogenesis, and methanogenesis or four stages namely hydrolysis, acidogenesis, acetogenesis, and methanogenesis (Hendroko 2013). There are several types of digesters in use today. The basic requirements of an anaerobic digester design which allow for a continuously high and sustainable organic load rate, need a short hydraulic retention time (to minimize reactor volume) and produce the maximum volume of methane. Ward et al. (2008) stated that there are three main groups of digester, namely batch digester, singlephase digester, and two-phase digester.

Hendroko *et al.* (2013 a) studied have summarized the previous research results on two-phase digestion, elucidating that it has some advantages than single-phase digestion. The experiment were using water treatment, sewage dairy, sugar beet waste, residual waste processing, vegetable and fruit waste, potatoes, tomatoes, sweet sorghum, wine waste processing and municipal waste. Therefore, a series of studies on biogas made from capsules husk of *Jatropha curcas* Linn (DH-JcL) has been conducted and reported by Bumimas Ekapersada Team (Hendroko *et al.* 2012 a,b, 2013 a,b,c; Praptiningsih *et al.* 2011, 2012, 2013 a,b,c; Salafudin *et al.* 2010, 2011).

DH-JcL was suggested to run in two-phase digestion due to its characteristics of having relatively small density, floating in the substrate solution with inlet digester clogging effects and incomplete hydrolysis reaction, relatively high C/N ratio, not ideal composition of N, P, K and S contents, high capacity buffer, high antinutrients and bulky (Praptiningsih et al. 2011, 2012, 2013c; Salafudin et al. 2011). A series of previous research improve the efficiency biorefinery JcL cultivation as producing liquid biofuels - biodiesel. The improvement technology of Bumimas Ekapersada, however, was not optimal until now. Lack of consistency production was occurred on biogas made from DH-JcL in a two-phase digestion. This paper reports a study on optimization of concentration and augmentation of EM-4 for Bumimas Ekapersada's biogas technology improvement, and validating data consistency and comparing them with the previous studies.

#### 2. Materials and Methods

The research was conducted at the research farm laboratory of PT Bumimas Ekapersada, Bekasi, West Java, from October 2011 until November 2012. Singlephase digester is that used a liter glass. Two-phase digester was using metagonenesis and two liter glass as hydrolysis digester. The experimental design was the CRD (completely randomized design) with three replications in a 32°C water bath, as shown in Fig. 1 and Fig. 2. Fourty grams of glass wool was used as immobilized growth which put into the metanogenesis digester. The research material is DH-JcL cultivars JatroMas toxic category, an a semi-artificial inoculum (the slurry of DH-JcL digester) was used as starter (Kamaruddin *et al.* 2005).

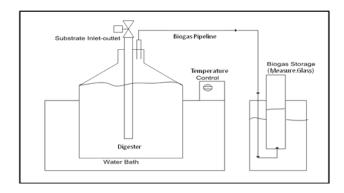


Fig 1. Schematic of single-phase digester

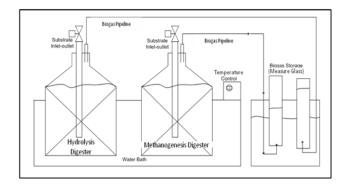


Fig 2. Schematic of two-phase digester

This research consists of two studies. The first study is the comparison of concentration optimization treatments in the single-phase digester and two-phase digester. The observed concentration was 1:8 than 1:12 as a control. In this part of research, an augmentation studies about the effects of microbial introduction (Fang  $et\ al.\ 2004$ ) on increasing biogas production was also conducted. The observations were made on  $5\%\ (v/v)\ EM-4\ (effective\ microorganism-4;\ a\ local\ commercial\ decomposer)\ introduction\ as an artificial starter (Kamaruddin <math>et\ al.\ 2005$ ).

EM-4 contain 80 genus of microorganisms, including bacteria of the genus fermentation of Lactobaccilus, fermenting fungi, Actinomycetes, phosphate solvent bacteria and yeast (Herawati & Wibawa 2010). The Duncan's Multiple Range Test (DMRT) at  $\alpha$ =5% was used to compare treatment means.

The second study was done with consideration to increase the efficiency of EM-4 utilization, whose price was considered relatively expensive. In this part, 5% F2-EM4 (v/v) was filled into a hydrolysis digester of two-phase system. F2-EM4 was made by 150 liters of water, 1 liter of EM-4, 1 kg of brown sugar, 50 grams of urea which kept in a drum for a week. The aim of this study was to observe the performance of F2-EM4 comparing with the pure EM-4. A two-replications experiment was conducted, and responses to the treatments were compared using t-Test.

Digester hydraulic retention time in the two studies above was set for five weeks. DH-JcL and solvent (water) were included and excluded from the hydrolysis digester based on "draw and fill" method every day (Velmurugan & Ramanujam 2011). Substrate from the hydrolysis digester was filled into metanogenesis digester. The observed variables were the biogas production volume by water displacement method (Budiyono & Kusworo 2011), pH and temperature in the effluent by pH meter and digital thermometer, and acetic acid content by titration method.

## 3. Result and Discussion

3.1 Comparison of the optimization concentration in the single-phase digester than two-phase digester

This study was conducted at temperature of 31.17- $34.37^{\circ}$ C in the hydrolysis digester and 31.10- $34.09^{\circ}$ C in the methanogenesis digester. The ideal temperature for mesophilic bacteria was 30- $35^{\circ}$ C (Hendroko 2013); it was assumed that this study was conducted in ideal conditions. pH observations during the study are shown in Table 1.

**Table 1**. pH Data on the single-phase, two-phase, concentration, and EM-4 augmentation of DH-JcL substrate

Treatment	рН		
	Min	Max	Average
A.Single-phase digester			
Concentration 1:12 EM4	5.10	6.50	5.75
Concentration 1:12	5.70	7.20	6.23
B.Two-phase digester			
a. Hydrolisis digester			
Concentration 1:8 EM4	4.60	6.30	5.34
Concentration 1:8	5.50	6.55	5.93
Concentration 1:12	6.00	7.20	6.77
b. Methanogenesis digester			
Concentration 1:8 EM4	6.90	7.70	7.32
Concentration 1:8	7.20	7.65	7.45
Concentration 1:12	6.90	7.80	7.53

**Table 2**. Biogas production per day from DH-J<sub>C</sub>L at single-phase and two-phase digesters in substrate concentrations of 1 : 12 and 1 : 8 and the EM-4 augmentation

Treatment	Biogas production per day (ml/ g VS)	Notation *)
Single-phase digester		
Single-phase 1:12 EM-4	38.04	ab
Single-phase 1 : 12 (control)	54.02	ab
Two-phase digester		
(methanogenesis)		
Two-phase 1:8 EM-4	65.43	b
Two-phase 1:8	38.69	ab
Two-phase 1:12 (control)	28.70	a

\*) Treatments with the same letter were not significantly different according to Duncan Test 5%

Table 1 shows that the EM-4 augmentation affect in decrease of pH. This condition is expected more acetic acid production as the precursor of  $CH_4$ . Table 1 also shows the pH in the two-phase (methanogenesis digester) is higher than in the single-phase. Some literature shows that an ideal pH in biogas digester is between 6.0 and 8.5 (Hendroko 2013), hence a two-phase digester should work better than a single-phase. Observations of biogas production are shown in Table 2.

Table 2 shows that the EM-4 augmentations at single-phase decrease biogas production, although not significantly different in statistic (38.04 < 54.02 ml/g VS). EM-4 augmentation in two-phase digester has impact on biogas production improvement (65.43 > 38.69 & 28.7 ml/g VS). Low biogas production at single-phase on the EM-4 treatment elucidated in Table 1. This condition indicates a buildup of volatile organic acids as an effect of EM-4, in which Fig. 3 reinforces this condition.

Fig. 3 shows acetic acid contents in the treatment of EM-4 is higher than without EM-4. This condition indicates that acetic acid production is not matched archaea methanogenics growth. The system becomes unbalanced and the activity of methane-producing archaea is inhibited (Dennis & Burke 2001) so that the biogas production decreases as shown in Table 2.

Table 2 shows EM-4 leads the biogas production in two-phase digester than in single-phase digester, supporting previous research (Hendroko *et al* 2013 b). Biogas production increase by EM-4 augmentation was due to separation of hydrolysis and methanogenesis digester in the two-phase system. This separation affects to rapid growth of bacterial fermentation which triggered by EM-4. Therefore, high production of organic acids (indicated with pH of 5.34 in Table 1) does not inhibit performance archaea methanogenics. This condition is indicated by the normal pH (7.32) of methanogenesis digester as shown in Table 1.

Table 2 also elucidated the biogas production in the concentration treatment of  $1:12\ (28.7\ ml\ /\ g\ VS)$  in two-phase is lower than single-phase (54.02 ml / g VS). These results support previous research which suggests that it was caused by low organic loading rate (OLR) and/or highly water volume (Hendroko *et al.* 2012 a).

Page | 76

Fig. 4 shows the biogas production in hydrolysis digesters. It appears that the 1:12 concentration treatment produced the highest volume of biogas (3220.42 ml/ g VS). Manurung (2004); Saputro & Putri (2009) stated that high water volume resulted in a more rapid hydrolysis. This finding is supported by Fig. 5, suggesting that acetic acid as the main precursor of biogas (Hutnan et al. 2001) in 1:12 treatment is the lowest because most of them have been converted into biogas. In the last week of observations, Acetic acid production was accelerated as a result of the concentration effect. Low biogas production problems in 1 : 12 treatment can be overcome by increasing concentration to 1 : 8 as shown in Table 2. This data is supported by Fig. 5 which 1:8 concentrations produced acetic acid higher than 1:12. These results support previous research by Praptiningsih et al. (2012).

Fig. 6 and 7 shows biogas production and acetic acid contents in methanogenesis digester in correlation of biogas production (Fig. 4 and 5). Fig. 6 shows biogas production in methanogenesis digester on 1:12 treatment is the lowest because biogas has been produced on hydrolysis. The highest biogas production was occurred from EM-4 augmentation treatment (Fig. 6). These results support previous research (Hendroko et al. 2013b; Salafudin et al. 2011) and a study on EM-4 augmentation by Elisa (2010) which reported that EM-4 leads biogas production. The production of EM-4 treatment was not optimal production due to acetate acid contents increase on day 21 to day 35 (Fig. 7). The accumulation of acetic acid in that period is expected to occur because they cannot be converted by archaea methanogenics. The same treatment on 1:12 and 1:8 concentrations as an effect of acetic acid contents increase on hydrolysis digester was shown in Fig. 5. It appears that the acetic acid increase is relatively smaller in treatment 1:8 than in 1:12. The acetic acid contents increase in Fig. 7 could not be detected by pH observation (Table 1). This results also support previous research (Hendroko et al. 2013c), reporting that the pH is not a good indicator for monitoring the work of DH-JcL digester.

### 3.2 Observation of F2-EM4 and pure EM-4 performance

Inoculum artificial EM-4 price is relatively expensive, so the EM-4 replacement study was done by F2-EM4. Observations on biogas production in this study were shown in Table 3. Table 3 shows that DH-JcL biogas production with EM-4 and F2-EM4 augmentation was not significantly different. It can be concluded that F2-EM4, which is cheaper than EM-4, can be used to increase biogas production. This results support previous research by Hendroko *et al.* (2013b).

**Table 3**. Biogas production with EM-4 and F2-EM4 augmentation

Observation	Biogas Production (ml/VS)		t-Test*	
Observation	EM4	F2-EM4	t-rest	
1	13.10	13.56	0.180	
2	17.30	17.72	0.242	

\*) t-Test > 0.05 (not significant)

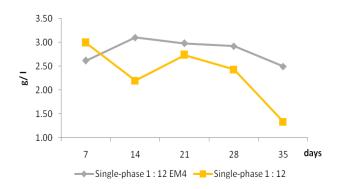
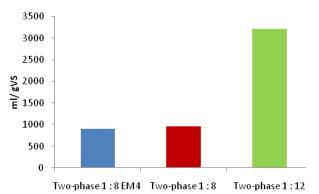


Fig. 3 Comparation of acetic acid contents in single-phase digester on the EM-4 than without EM-4



**Fig 4**. Total biogas production in hydrolysis digester in 5 weeks

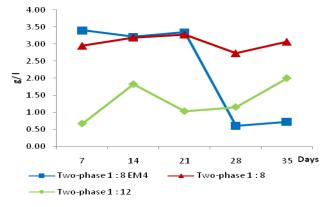


Fig. 5 Acetic acid production in hydrolysis digester

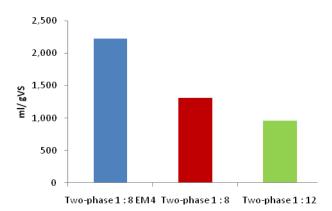


Fig. 6 Total biogas production in methanogenesis digester in 5 weeks

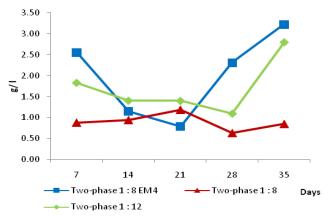


Fig 7. Acetic acid production in methanogenesis digester

#### 4. Conclusion

The DH-JcL biogas production can be improved by applying DH-JcL-water mixture concentration of 1:8 and EM-4 and / or F2-EM4 augmentation in the hydrolysis digester of two-phase digestion system.

# Acknowledgements

Sincere thanks are extended to PT Sinarmas Agroresources and Technology (SMART) Jakarta for supporting this research. The help of Ata Atmaja Wkd, Acam A.H. and Dewi T.S. as research technicians are much appreciated. Finally, the authors would like to thank Daud Dharsono for his input and advice.

#### References

Benzah, E.C., Atwi, E., & Ahiekpor, J. C. (2010) Improving Sanitation in Ghana: Role of Sanitary Biogas Plants, *Journal of Engineering and Applied Sciences*, 5 (2), p. 125 – 13

Budiyono & Kusworo, T. D. (2011) Biogas Production from Cassava Starch Effluent Using Microalgae as Biostabilisator, *J. of Sci. and Eng.*, Vol. 2(1), 4 – 8

Dennis, A. & Burke, P. E. (2001) Dairy Waste Anaerobic Digestion Handbook, Environmental Energy Company. 20p. Elisa, S. (2010) Pengaruh Rasio EM4 dan Urea Terhadap Pembuatan Biogas Dari Campuran Limbah Industri Tahu dan Eceng Gondok, Research Report, Politeknik Negeri Sriwijaya.

Fang, C. (2010) Biogas Production from Food-Processing Industrial Wastes by Anaerobic Digestion, PhD Thesis, DTU Environment Department of Environmental Engineering, Technical University of Denmark

Fang, H., Wenrong, H., & Zhong, L. Y. (2004) Biodegradation Mechanisms and Kinetics of Azo Dys 4BS by a Microbial Consortium, *Chemosphere*, No.57, p: 293 - 301.

Gerardi, M. H. (2003) The Microbiology of Anaerobic Digesters, Waste Water Microbiology Series, A John Wiley & Sons, Inc Publications

Hendroko, R.S., Liwang, T., Salafudin, Praptiningsih, G.A., Nelwan, L. O., Sakri, Y., & Wahono, S. K. (2012 a) Sinergi Bio-Metana Berbahan Baku Limbah Jatropha curcas L. dan Pangan Dalam Penerapan Program Kawasan Rumah Pangan Lestari, Collaboration Simposium and Seminar for Support of Food Sovereignty and Sustainable Energy, Bogor, May 1st -2nd, 2012

Hendroko, R.S., Wahyudi, A., Sitomurang, E. C., Toruan, N., & Wahono, S. K. (2012 b) Bacteria Biodiversity In Cow Dung, Capsule Husk And Seed Cake of Jatropha curcas Linn Anaerobic Digesters, International Biology Conference - ITS, December 6th, 2012, Surabaya

Hendroko, R.S. (2013) Teknologi biogas. In: Teknologi energi biomassa, Teaching materials of postgraduate renewable energy, Darma Persada University, Jakarta. Unpublished

Hendroko, RS., Liwang, T., Salafudin, Praptiningsih, G. A., Nelwan, L. O., Sakri, Y., & Wahono, S. K. (2013 a) The Modification for Increasing Productivity at Hydrolysis Reactor with *Jatropha curcas* Linn Capsule Husk as Bio-Methane Feedstocks at Two Stage Digestion, *Energy Procedia*, 32 (2013), p: 47 – 54

Hendroko, R.S., Wahono, S. K., Wahyudi, A., Praptiningsih, G.A., Liwang, T., Salafudin, & Sasmito, A. (2013 b) Studies on Augmentation: Recirculation Slurry and EM-4 to Boost Biogas Production From Jatropha curcas Linn Husk Capsule in Two Stage Digestion, Proceeding on National Seminar of Kimia UGM, ISSN: 2338-2368, Yogyakarta. 17th May 2013

Hendroko, R.S., Wahyudi, A., Wahono, S. K., Praptiningsih G. A., Salafudin, & Liwang, T. (2013 c) Bio-refinery Study in Crude Jatropha Oil Process: Co-digestion Sludge of Crude Jatropha Oil and Capsule Husk Jatropha curcas Linn as Biogas Feedstocks, The 13th International Quality in Research, International Symposium on Chemical and Bioprocess Engineering, June 25th -28th, 2013

Herawati, D.A., & Wibawa, A. A. (2010) Pengaruh Pretreatment Jerami Padi pada Produksi Biogas dari Jerami Padi dan Sampah Sayur Sawi Hijau Secara Batch, Rekayasa Proses Journal, Vol. 4, No. 1

Hutnan, M., Drtil, M., Derco, J., Mrafkova, L., Hornak, M., & Mico, S. (2001) Two-Step Pilot-Scale Anaerobic Treatment of Sugar Beet Pulp, Polish Journal of Environmental Studies, Vol. 10, No. 4, p. 237 – 243.

Kamaruddin, A., Abdul, K. L., Siregar, N., Agustina, E., Almansyah, M., Yamin, Edy, H., & Purwanto, Y. A. (1995) Energi dan Listrik Pertanian, Academic Development of The Graduate Program, IPB, Bogor.

Manurung, R. (2004) Proses Anaerobik Sebagai Alternatif Untuk Mengolah Limbah Sawit. Article on Repository Chemical Engineering department, Engineering Faculty, North Sumatara University, Medan.

Praptiningsih, G. A., Liwang, T., Salafudin, Nelwan, L. O., Sakri, Y., & Hendroko, R.S. (2011) Study Optimization of Jatropha Fruit Coat Hydrolysis Phase in Two Stage Anaerobic Digestion, *International Conference and Exhibition on Sustainable Energy and Advanced Materials*, October 3<sup>rd</sup> – 4<sup>th</sup>, 2011, Solo

Praptiningsih, G. A, Liwang, T., Salafudin, Nelwan, L. O., Sakri, Y., Wahono, S. K., & Hendroko, R.S. (2012) Kajian Optimasi Konsentrasi dan Waktu Tunda Panen di Reaktor Hidrolisis Berbahan Baku Limbah Jatropha curcas L. Dalam Pencernaan Anaerobik Sistem Dua Tahap, National Seminar on Technology Process Inovation and Product Based on Indonesian Natural Resources, April 25th, 2012, Parahyangan University, Bandung

Praptiningsih G. A., Elyana, F., Hendroko, R.S., & Liwang, T. (2013 a)
Pengelolaan Terpadu Biogas Berbahan Baku Limbah dan
Peningkatan Produksi Tanaman Padi (*Oryza sativa*) Dalam

Page | 78

- Menunjang Kemandirian Pangan dan Energi Berbasis Pertanian, National Seminar on Development Acceleration of Sustainable Agriculture Towards Food Self-Sufficiency and Energy; April 17<sup>th</sup>, 2013; Sebelas Maret University, Solo, Indonesia; 2013
- Praptiningsih G. A., Liwang, T., Salafudin, Nelwan, L. O., Sakri, Y., Wahono, S. K., & Hendroko, R.S. (2013 b) The Study of Two Stages Anaerobic Digestion Application and SuiTable Bio-Film as an Effort to Improve Bio-Gas Productivity from *Jatropha Curcas* Linn Capsule Husk, *Energy Procedia* 32 (2013), p: 84 89
- Praptiningsih G. A., Wahyudi, A., Wahono, S. K., Hendroko, R.S., Salafudin, & Liwang, T. (2013 c) Enhancement of Biogas Production from Capsule Husk *Jatropha curcas* Linn Substrate Using Urea and Crude Jatropha Oil as Additive, *The 13th International Quality in Research, International Symposium on Chemical and Bioprocess Engineering*, June 25th-28th, 2013
- Salafudin, Hendroko, R.S, & Marwan, R. (2010) The Effect of Organic Loading, Husk Freshness and Types of Inoculum to The Performance Jatropha Curcas Linn Husk Anaerobic Digestion, International Conference on Tehnology for New and Renewable Energy (ICTNRE 2010), December 1st-2nd, 2010, Jakarta
- Salafudin, Praptiningsih G. A., Liwang, T., Nelwan, L. O., Sakri, Y., & Hendroko, R.S. (2011) Study Biorefinery Capsule Husk from Jatropha curcas L. Waste Crude Jatropha Oil as Source for Biogas, World Renewable Energy Congress Indonesia, International

- Conference and Exhibition on Renewable Energy and Energy Efficiency, Nusa Dua, October 17th-19th, 2011, Bali
- Saputro, R. R. & Putri, D. A. (2009) Pembuatan Biogas Dari Limbah Peternakan, Research Report, Chemical Engineering Department, Diponegoro University, Semarang
- Soerawijaya, T.H. (2011) Rintangan-Rintangan Percepatan Implementasi Bioenergi, Seminar on New and Renewable Energy, Kadin Indonesia with Industrial Community in Indonesia, July 14th, 2011, Jakarta
- Sonni, S. K. (2007) *Microbes: A Source of Energy for 21st Century*, New India Publishing Agency, New Delhi, India
- Velmurugan, B., & Ramanujam, R. A. (2011) Anaerobic Digestion of VegeTable Wastes for Biogas Production in a Bed-Batch Reactor, Int. J. Emerg. Sci., No. 1(3), p: 478 – 486
- Ward, A. J., Hobbs, P. J., Holliman, P. J., Jones, D. L. (2008) Optimization of The Anaerobic Digestion of Agricultural Resources, *Bioresource Technology*, 99 (2008), p. 7928–7940
- Warnika, K. (2011) Memasuki Era Energi Baru Terbarukan untuk Kedaulatan Energi Nasional, Seminar on New and Renewable Energy. Kadin Indonesia with Industrial Community in Indonesia, July 14th, 2011, Jakarta
- World Bank (2011) One Goal, Two Paths, Achieving Universal Access to Modern Energy in East Asia and The Pacific, Washington D. C.